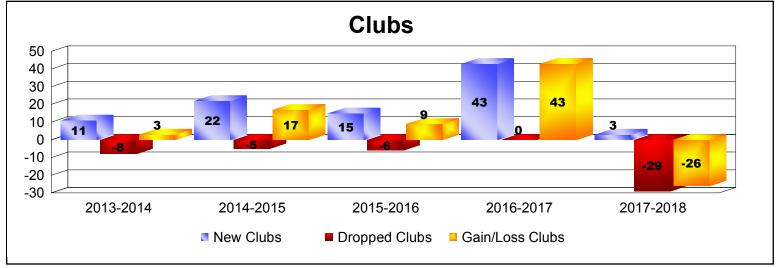
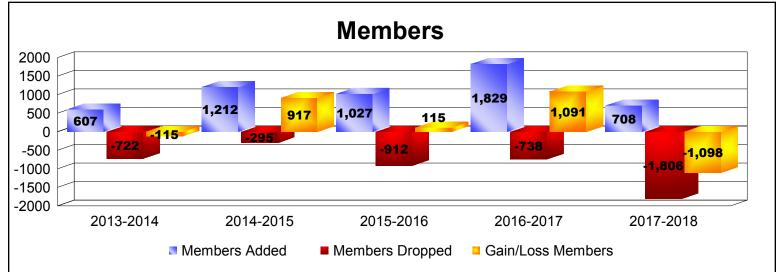
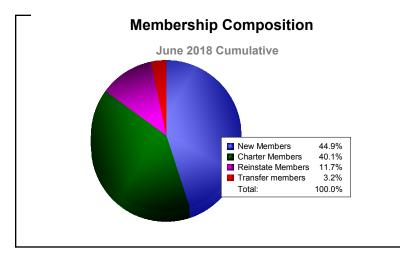
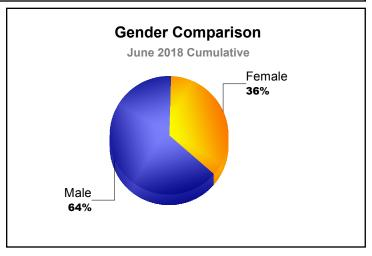
District 383 As of June 2018 Cumulative

Year	New Clubs	Dropped Clubs	Gain/ Loss Clubs	New Members	Charter Members	Reinstate Members	Transfer Members	Total Member Added	Total Members Dropped	Gain/ Loss Members
2013-2014	11	-8	3	260	338	1	8	607	-722	-115
2014-2015	22	-5	17	500	699	5	8	1212	-295	917
2015-2016	15	-6	9	470	518	28	11	1027	-912	115
2016-2017	43	0	43	532	1278	13	6	1829	-738	1091
2017-2018	3	-29	-26	318	284	83	23	708	-1806	-1098
Average	19	-10	9	416	623	26	11	1077	-895	182









MBR0065 Page 1 of 1 8/27/2018 9:24:41AM